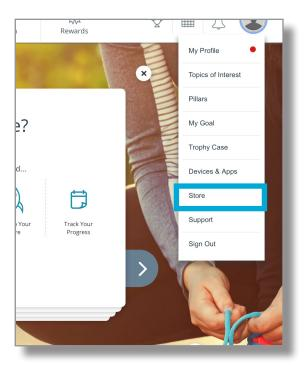
Instructions for

Max Buzz!




Access the store - Hover over your profile picture and click "Store" in the drop-down menu, or click on the "Rewards" tab and select "Spend Rewards." If using the Virgin Pulse app, look for "Profile" in the lower right corner of the home screen. Tap on it and then tap "More" on your profile page. That will bring up a menu. Tap "Shop."



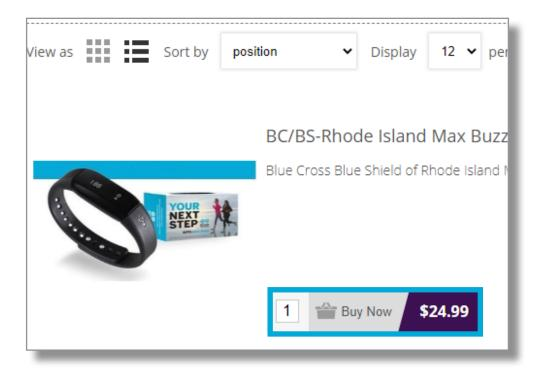


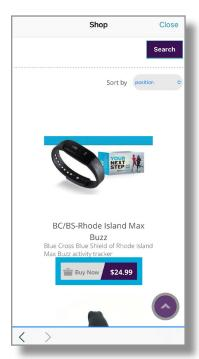
Enter "Rhode Island" in the search bar.



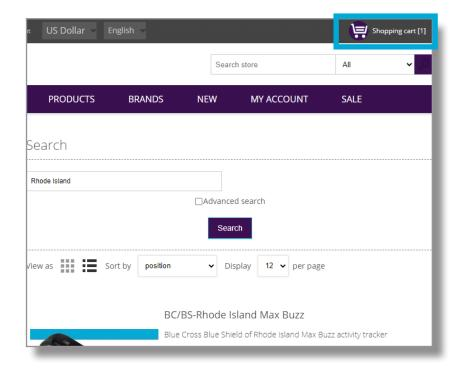



Click "Buy Now" to add it to your shopping cart.





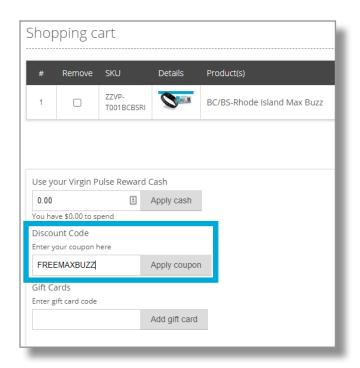
Click on the shopping cart icon in the upper right corner to view the cart.

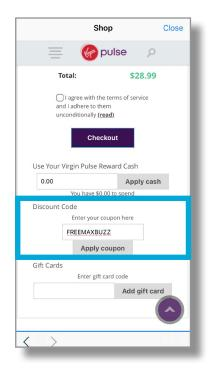




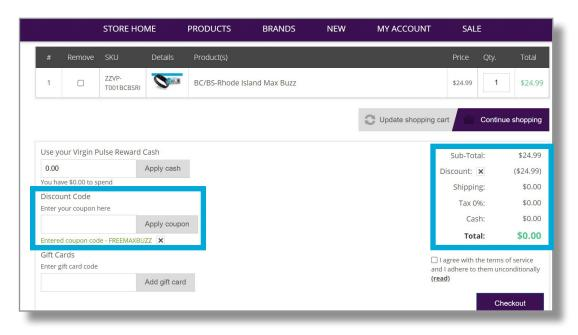
5

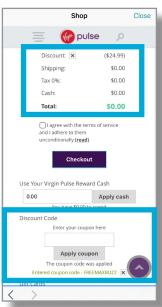
Once in the shopping cart, enter "FREEMAXBUZZ" in the "Discount Code" field.





Click **"Apply coupon"** and the price will change to \$0.00. Then, click **"Checkout"** to complete your order.









500 Exchange Street, Providence, RI 02903-2699

 $\label{thm:pulse} Virgin\,Pulse^{\circledast}\,is\,an\,independent\,wellness\,company,\,contracted\,by\,\\ Blue\,Cross\,\&\,Blue\,Shield\,of\,Rhode\,Island\,to\,provide\,wellness\,services.$

Blue Cross & Blue Shield of Rhode Island is an independent licensee of the Blue Cross and Blue Shield Association.